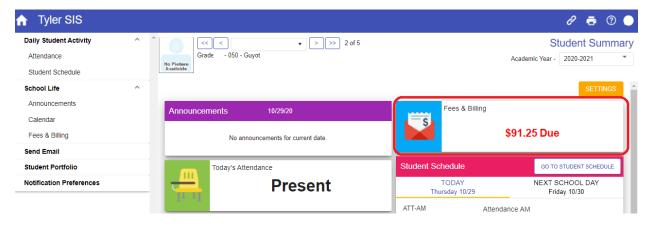
## Parent Portal – pay student fees online

You can pay school and class fees online using the LRSD Parent Portal.

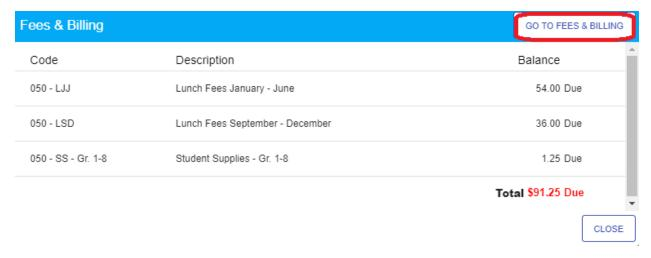
Payments can be made either using a Paypal account, or via a Credit Card without using a Paypal account.

## To make an Online Payment

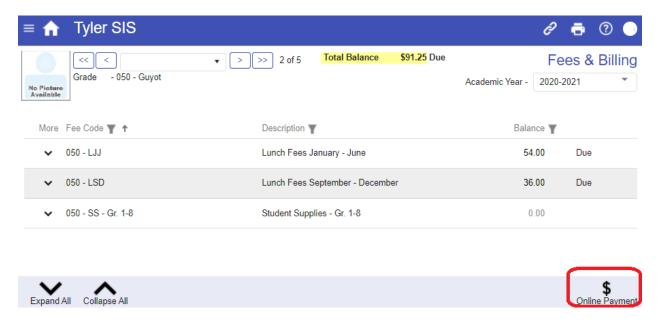
- 1. Login to the Tyler side of the Parent Portal (https://tyler360.lrsd.net/TSI\_Live\_360/login)
- 2. If any fees are owed, you will see an amount due on the Fees & Billing card.



3. Click on the Fees & Billing card

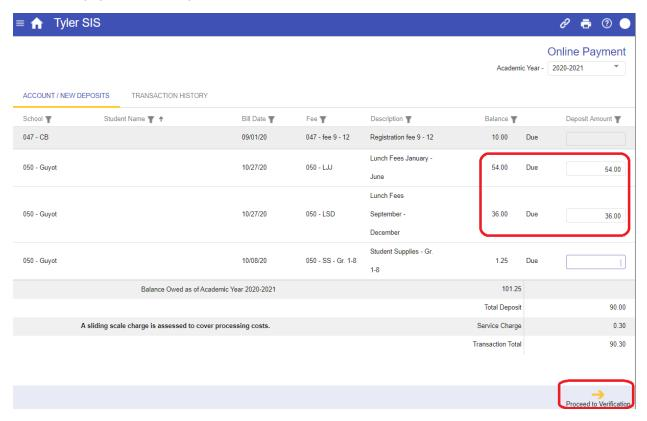


- 4. A pop-up box will display a breakdown of the fees.
- 5. Click Go To Fees & Billing on the pop-up window
- 6. Click Online Payment in the bottom right corner



7. The Online Payment screen will display.

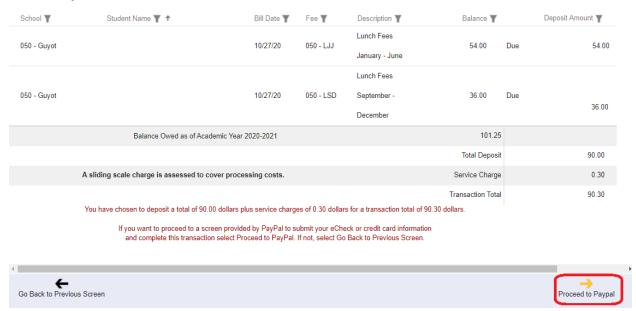
Note: If you have multiple children in the division, you will see all fees owing for all your children, you can make a payment for everyone at once.



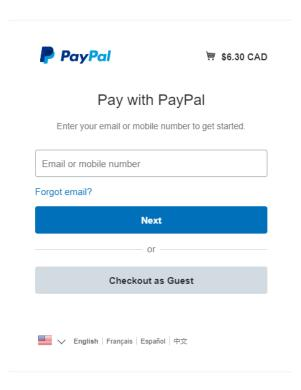
- 8. Enter the amount you are paying to each fee in the Deposit Amount field. A \$0.30 Service Charge will automatically be applied.
- 9. Click Proceed to Verification

10. A summary screen will display. Please ensure all information on this screen is accurate before clicking Proceed to Paypal, as it may take up to an hour for the transaction to cancel if you cancel the payment after clicking to proceed.

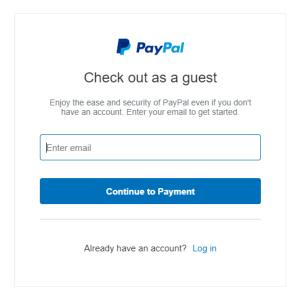
## Online Payment Verification



- 11. The following screens will differ if you have previously used a PayPal account on your computer.
  - a. If you've never used PayPal before, you will see the following:

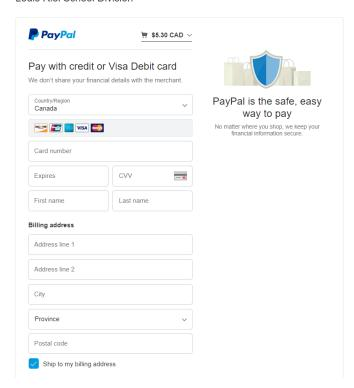


i. Click Checkout as Guest

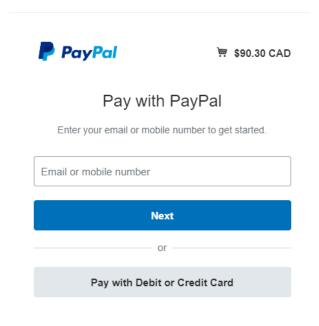


- ii. Then enter your email address, and click Continue to Payment
- iii. You will then be able to enter your Credit Card information:

Louis Riel School Division



b. If you or someone else has previously used Paypal on the computer you are using, Enter your Paypal account and login, or click Pay with Debit or Credit Card.



Louis Riel School Division

